wanzl

# **04.09** Economy

Priceless protection against the elements – Economy trolley shelter

- > Trolley shelter with single piece glass roof with aluminium profiles
- > Rectangular aluminium tubes and profiles act as a guide and bumper
- > Wide enough to hold 3 rows of shopping trolleys



Shopping trolley shelter with 3 rows of shopping trolleys

### A cutting-edge and eye-catching feature


The rounded aluminium profiles available in three standard colours (or your store CI on request) become a key feature in any car park. The single piece roof glazing made of high quality, shatter-proof polycarbonate hollow chamber panels is highly resistant to dirt.





### Protection and stability

Rectangular aluminium tubes and profiles protect the shopping trolley basket, shopping trolley chassis and trolley shelter against damage. Feet with infinite height adjustment (40 - 110 mm) make sure the shelter is secured safely and flexibly to the floor with heavy duty anchors.







## 04.09 Economy

Trolley shelters are a welcome service. They save your customers from walking too far and look after your shopping trolleys – making them popular with customers. The **Economy trolley shelter** can hold three rows of trolleys. When combined with stainless steel row docking stations, it is the perfect solution for organised shopping and/or transport trolley storage.



### with row docking station and information panels

#### Sign

Weatherproof shopping trolley icon that is visible from a distance. Permanent screen print on plastic film (standard).

#### Information panel

Printed with instruction icons for the coin deposit system in question or alternative lettering based on your requirements. Width 450 x height 300 mm.





### Easy to see

Shopping trolley shelter

ECONOMY

Thanks to the **interior lighting**, the trolley shelters stand out at dusk and in darkness while the info signs and advertising remain visible.

#### Different trolleys

Storage for different shopping trolleys at stores with a wide range of trolleys or bespoke services, e.g. second trolleys.



Or welcome protection

from the elements for

staff on a cigarette

break.



wanzl

# 04.10 Economy bicycle shelter

The convenient solution for cyclists

- > Open bicycle shelter with round arch design and aluminium profiles
- > Four widths, with closed sides or semi-closed sides
- > With suitable cycle stands with space for up to 13 bikes



ECONOMY BICYCLE SHELTER With standard cycle stands

#### Versatile

The Economy bicycle shelter is also ideal for storing a variety of shopping trolleys – especially for stores with a wide product range or bespoke services, e.g. second trolleys, shopping trolleys for wheelchair users, Fun Mobil, etc.

#### Accessories for cycle stands


Kappa cycle stands, hot galvanised, 2 units with 4 spaces each.
Width of cycle stands: 4 spaces 2200 mm
Standard cycle stands, hot galvanised, 1 unit with 8 spaces and 1 unit with 5 spaces.
Width of cycle stands: 8 spaces, 3000 mm, 5 spaces, 1750 mm



from the elements for

staff on a cigarette

break.



## 04.09 – 04.10 Economy: design, accessories, dimensions

#### Standard design

Trolley shelter: Aluminium profiles, rounded outer edges. Aluminium square tubes mounted on both sides function as a guide and a bumper for shopping trolleys. Infinitely height adjustable feet compensate for uneven ground. Side and roof elements made from polycarbonate hollow chamber panels.

#### Standard colours

Flame Red	RAL 3000		
Cobalt Blue	RAL 5013		
Anodised aluminium			



Sign for "shopping trolleys" or "bicycles"

Self-adhesive plastic film with icons.



**Interior lighting** Weatherproof design with 58 watt lights.



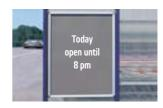
**Rear panel, closed**, made of polycarbonate hollow chamber panels.



**Waste bin** Sturdy plastic or metal design.



Advertising board Weatherproof design with aluminium composite panels, 3000 x 490 mm.



Interchangeable folding frame Aluminium design, with protection film.

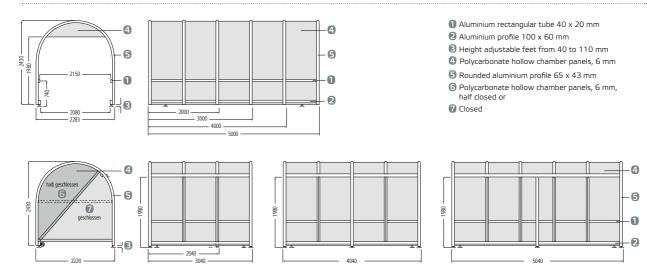
#### Dimensions

#### ↓ Economy

Shopping trolley shelter with 3 rows.

#### ↓ ↓ Economy bicycle shelter

Available in various widths, with half or fully closed side panels



# 04.09 – 04.10 Economy order section

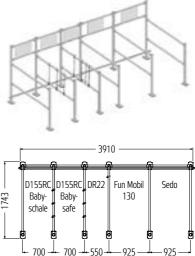
Economy	rtrolley shelters	3 rows		/ trolley shelters	3 rows
		Order no.	Informati	on panels with instructions for	use, 450 x 300 mm
		$\sim$		Wanzl Starbox coin deposit system	00.99057.07-0000
				Wanzl Box Classic coin deposit system	00.99058.07-0000
2 m, 3 arches with polycarbonate hollow chamber panels		03.06313.45/73-0000*		Wanzl Promobox Plus coin deposit system	77.26877.07-0000
				Wanzl Sidebox coin deposit system	77.76286.07-0000
3 m, 4 arches	; with polycarbonate hollow chamber panels	03.94629.45/73-0000*		Information panel, unprinted	00.39801.07-0000
			Accesso	ries	
				Interior lighting for shelters, 3-5 m, weatherproof, 58 watts	03.84335.07-0000
4 m, 5 arches	4 m, 5 arches with polycarbonate hollow chamber panels			Interior lighting for shelters, 2 m, weatherproof, 58 watts	On request
		$\sim$	•	Plastic waste bin, Yellow Green, incl. fixing material, 430 x 240 x 600 mm	03.69035.07-6018
				Metal waste bin, hot galvanised, incl. fixing material, 430 x 240 x 600 mm	03.93270.55-0000
5 m, 6 arches Rear pan	with polycarbonate hollow chamber panels	03.83702.45/73-0000*		Interchangeable folding frame, aluminium, 850 x 1170 mm.	03.14013.95-0000
	1/1 rear panel, complete, polycarbonate hollow chamber panels	03.83711.07-0000	511	Advertising board 3000 x 490 mm, incl. fixing material	03.03052.95-0000
$\bigcirc$	1/2 rear panel, top, polycarbonate hollow chamber panels	03.06894.07-0000	eerdkaalla ee Basalko eilee ale		
	1/2 rear panel, bottom, polycarbonate hollow chamber panels	03.06781.07-0000			
Row doc	king stations	•			
	Row docking station, without information panel	On request			
	Row docking station, with one information panel	On request			
	Row docking station with two or three information panels	On request			
Row doc	king key				
	For coin deposit systems: Wanzl Starbox, Wanzl Box Classic	01.22261.95-0000			
	For coin deposit system: Wanzl Promobox Plus	01.22262.95-0000			
	For coin deposit system: Wanzl-Sidebox	01.50286.95-0000			

 Sample orders:
 03.06313.45.0000
 Natural anodized aluminium profiles

 03.06313.73-5013
 Plastic powder coating, colours: Cobalt Blue RAL 5013

# 04.09 – 04.10 Economy order section

Economy	/ bicycle shelters	Half closed Order no.	Fully closed Order no.	
2 m, 3 arches	s with polycarbonate hollow chamber panels	03.21301.45/73-0000*	03.21302.45/73-0000*	
3 m, 4 arches with polycarbonate hollow chamber panels		<del>پ</del> 03.21303.45/73-0000*	03.21304.45/73-0000*	
4 m, 5 arches	s with polycarbonate hollow chamber panels	03.21306.45/73-0000*	03.21307.45/73-0000*	
	s with polycarbonate hollow chamber panels ent for customer service	03.21308.45/73-0000*	03.21309.45/73-0000*	
	Service trolley stations and guide bar For service shopping trolleys	See Classic trolley parks		
<u> PaPa</u>	Kappa cycle stands for 4 bikes, 2200 mm long	03.41585.55-0000		
<u>alala</u>	Standard cycle stands for 5 bikes, 1750 mm long	03.21311.55-0000		
<u>aaaaaa</u>	Standard cycle stands for 8 bikes, 3000 mm long	03.21312.55-0000		
Accessor	ies			
	Interior lighting for shelters, 3-5 m, weatherproof, 58 watts	03.84335.07-0000		
	Interior lighting for shelters, 2 m, weatherproof, 58 watts	03.84360.07-0000		
	Plastic waste bin, Yellow Green, incl. fixing material, 430 x 240 x 600 mm	03.69035.07-6018		
Õ	Metal waste bin, hot galvanised, incl. fixing material, 430 x 240 x 600 mm	03.93270.55-0000		
	Interchangeable folding frame, aluminium, 850 x 1170 mm.	03.21311.95-0000		
- APA	Individual advertising board incl. fixing material	On request		



#### Trolley park

For storing various service shopping trolleys, see Classic trolley parks: **Example:** Individually compiled and designed to suit the Economy bicycle shelter, 4 m. We are here to help.

\* Standard cycle stands required:

Economy bicycle shelter, 2 m wide: 1 unit 1750 mm wide Economy bicycle shelter, 3 m wide: 1 unit 3000 mm wide

Economy bicycle shelter, 3 m wide: 1 unit 3000 mm wide Economy bicycle shelter, 4 m wide: 2 units 1750 mm wide

Economy bicycle shelter, 5 m wide: 1 unit x 1750 mm wide, 1 unit x 3000 mm wide